



THE BANGCHAK PETROLEUM PUBLIC COMPANY LIMITED

10th Floor, Building A, 555/1 Energy Complex Vibhavadi Rangsit Rd, Chatuchak, Bangkok 10900

IR CONTACT

E-mail : ir@bangchak.co.th **Tel :** +662 335 4390, 365 8518 Website : www.bangchak.co.th

Disclaimer

The information contained herein is being furnished on a confidential basis for discussion purposes only and only for the use of the recipient, and may be subject to completion or amendment through the delivery of additional documentation. Except as otherwise provided herein, this document does not constitute an offer to sell or purchase any security or engage in any transaction. The information contained herein has been obtained from sources that The Bangchak Petroleum Public Company Limited ("BCP") considers to be reliable; however, BCP makes no representation as to, and accepts no responsibility or liability for, the accuracy or completeness of the information contained herein. Any projections, valuations and statistical analyses contained herein have been provided to assist the recipient in the evaluation of the matters described herein; such projections, valuations and analyses may be based on subjective assessments and assumptions and may utilize one among alternative methodologies that produce differing results; accordingly, such projections, valuations and statistical analyses are not to be viewed as facts and should not be relied upon as an accurate representation of future events. The recipient should make an independent evaluation and judgment with respect to the matters contained herein.





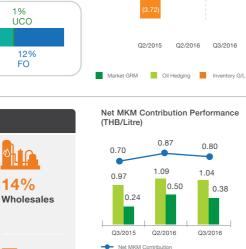






11% 55% JET HSD


MOGAS



Net Retail Margin Net Industrial Margin

Non-Oil Businesses and Loyalty

Kenin Guiter







E&P " Bangchak acquired 81.41% shares of Nido Petroleum Limited "



Target Actua

30.65

03/2016

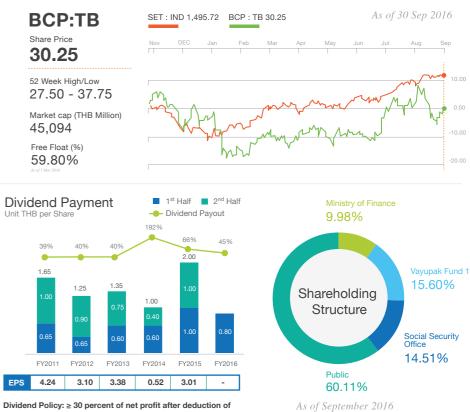


Share Price 30.25

45,094

59.80%

Unit THB per Sha



allocation of legal reserve



FINANCIAL PERFORMANCE (CONSOLIDATED)



* Other was defined as EBITDA from BCPE and Business development unit

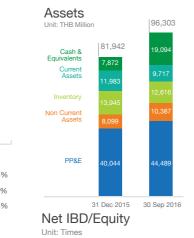


Earning Per Share



Q3/2015 Q2/2016 Q3/2016

* Attributable to owners of the company





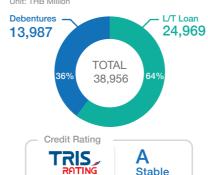
Q3/2015 Q4/2015 Q1/2016 Q2/2016 Q3/2016 **Current Ratio**



Q3/2015 Q4/2015 Q1/2016 Q2/2016 Q3/2016



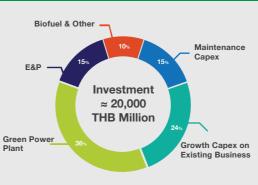
Long-Term Debt Portion Unit: THB Million

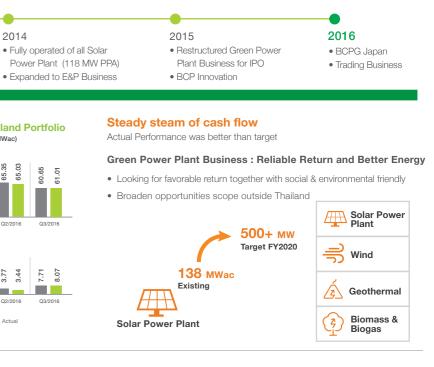


TARGET EBITDA FY2016 E&P 7% EBITDA Green Power 12,600 Plant **THB Million**



INVESTMENT CAPEX FY2016





	Q3/2015	Q2/2016	Q3/2016
Volumes lifted and Sold* (BBL)	201,003	393,375	196,474
Cargo	1 Cargo	2 Cargoes	1 Cargo
All prices are on FOB realized basis (S/BBL)	Cargo 47 49.84	Cargo 51 40.53	Cargo 53 45.46
		Cargo 52 48.15	

Note: The cargo#52 sold in June was subject to the Des (Delivery Ex Ship) condition, Nido will realize the revenue in July 2016

STOCK INFORMATION